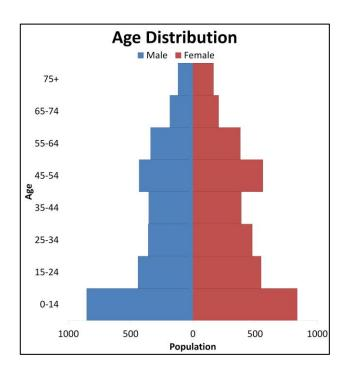
Buckeye-Woodhill



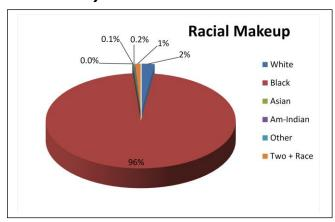
♦ Population

	SPA	City	
Total Population	6,657	396,815	

♦ Age & Sex



♦ Diversity



	Total	% SPA	% of City
Latino Population	54	0.8%	10%
Non-Latino Population	6,603	99%	90%

◆ Families & Households

Households	2,781		
	Total	% SPA	% of City
1-Person Household	1,024	37%	39%
Multi-Person Household	1,758	63%	61%
Family Households	1,622	58%	54%
Non-Family Households	1,159	42%	46%
Households with Person(s) under 18	1,007	36%	30%
Households with Person(s) 60 and over	805	29%	31%
Family Households with Own Children under 18	SPA 843		
Husband-Wife	134	16%	32%
Male Householder, no Wife Present	86	10%	10%
Female Householder, no Husband Present	624	74%	58%

◆ Education Attainment

	Residents	% SPA	% of City
No High School	154	4%	6%
Some High School	1,270	30%	18%
High School Degree	1,251	29%	35%
Some College	1,078	25%	22%
Associates Degree	284	7%	6%
Bachelor's Degree	106	2%	8%
Graduate/Professional	139	3%	5%
Degree			

♦ Housing Units

Total Units	3,542		
	Total	% SPA	% of City
Occupied Housing Units	2,781	79%	81%
Vacant Housing Units	761	21%	19%

Renter v Owner (for all occupied housing units)

	Total	% SPA	% of City
Owned with Mortgage or Loan	540	19%	31%
Owned Free and Clear	314	11%	13%
Renter Occupied	1,927	69%	56%

Prepared by Cleveland City Planning. Data from United States Census Bureau 2010 Decennial Census & American Community Survey 2006 to 2010 5-Year Estimates. SPA refers to 'Statistical Planning Area'

Buckeye-Woodhill



♦ Income

	SPA	City
Median Household Income	\$14,491	\$27,349

Income Brackets

Household Income	Households	% SPA	% of City
< \$10k	1,189	40%	19%
\$10k- \$19k	586	19%	20%
\$20k- \$29k	343	11%	14%
\$30k- \$39k	329	11%	12%
\$40k- \$49k	251	8%	9%
\$50k- \$59k	68	2%	7%
\$60k- \$74k	96	3%	7%
\$75k- \$99k	83	3%	6%
\$100k- \$124k	34	1%	3%
\$125k- \$149k	26	1%	1%
\$150k- \$199k	0	0%	1%
\$200k +	0	0%	0.4%

Households with	Number	% SPA	% of City
Social Security Income	723	24%	28%
Supplemental Security Income	478	16%	9%
Public Assistance Income	280	9%	6%
Received Food Stamps in Last Year	1,269	42%	26%

◆ Employment

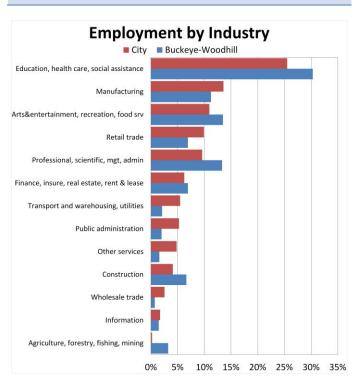
	SPA	City
Unemployment Rate	31%	18%
Labor Force Participation Rate	58%	60%

◆ Poverty

	SPA	City	
Poverty Rate	51%	31%	
Child Poverty Rate	66%	46%	
Elder Poverty Rate (65+)	36%	20%	

◆ Transport

	Workers	% SPA	% of City
Drove to Work	1,406	71%	80%
Public Transportation	358	18%	12%
Walked to Work	104	5%	4%
Work from Home	57	3%	3%
Other Means	53	3%	1%
	Households	% SPA	% of City
No Vehicle Available	1,211	40%	24%



Prepared by Cleveland City Planning. Data from United States Census Bureau 2010 Decennial Census & American Community Survey 2006 to 2010 5-Year Estimates. SPA refers to 'Statistical Planning Area'